

# Installation Guide

#### Read this first

Read through this Installation Guide carefully before installing the product. Keep the Installation Guide for future reference.

#### Legal considerations

Video and audio surveillance can be regulated by laws that vary from country to country. Check the laws in your local region before using this product for surveillance purposes.

#### Liability

Every care has been taken in the preparation of this document. Please inform your local Axis office of any inaccuracies or omissions. Axis Communications AB cannot be held responsible for any technical or typographical errors and reserves the right to make changes to the product and manuals without prior notice. Axis Communications AB makes no warranty of any kind with regard to the material contained within this document, including, but not limited to, the implied warranties of merchantability and fitness for a particular purpose. Axis Communications AB shall not be liable nor responsible for incidental or consequential damages in connection with the furnishing, performance or use of this material. This product is only to be used for its intended purpose.

#### Intellectual property rights

Axis AB has intellectual property rights relating to technology embodied in the product described in this document. In particular, and without limitation, these intellectual property rights may include one or more of the patents listed at axis.com/patent and one or more additional patents or pending patent applications in the US and other countries.

#### Equipment modifications

This equipment must be installed and used in strict accordance with the instructions given in the user documentation. This equipment contains no user-serviceable components. Unauthorized equipment changes or modifications will invalidate all applicable regulatory certifications and approvals.

#### Trademark acknowledgements

AXIS COMMUNICATIONS, AXIS, ARTPEC and VAPIX are registered trademarks of Axis AB in various jurisdictions. All other trademarks are the property of their respective owners.

#### Regulatory information Europe

CE

This product complies with the applicable CE marking directives and harmonized standards:

 Restriction of Hazardous Substances (RoHS) Directive 2011/65/EU and 2015/863, including any amendments, updates or replacements. See Disposal and recycling on page 2.

A copy of the original declaration of conformity may be obtained from Axis Communications AB. See Contact information on page 2.

#### Safety

#### Disposal and recycling

When this product has reached the end of its useful life, dispose of it according to local laws and regulations. For information about your nearest designated collection point, contact your local authority responsible for waste disposal. In accordance with local legislation, penalties may be applicable for incorrect disposal of this waste.

#### Europe



This symbol means that the product shall not be disposed of together with household or commercial waste. Directive 2012/19/EU on waste electrical and electronic equipment (WEEE) is applicable in the European Union member states. To prevent potential harm to human health and the environment, the product must be disposed of in an approved and environmentally safe recycling process. For information about your nearest designated collection point, contact your local authority responsible for waste disposal. Businesses should contact the product supplier for information about you do dispose of this product must for the product supplier for

This product complies with the requirements of Directive 2011/65/EU and 2015/863 on the restriction of the use of certain hazardous substances in electrical and electronic equipment (RoHS).

#### Contact information

Axis Communications AB Emdalavägen 14 223 69 Lund Sweden Tel: +46 46 272 18 00

Fax: +46 46 272 18 00 Fax: +46 46 13 61 30

axis.com

#### Warranty information

For information about Axis' product warranty and thereto related information, go to axis.com/warranty.

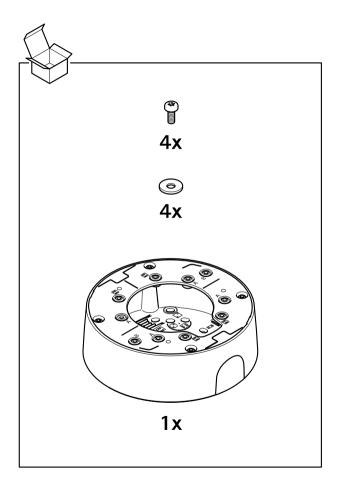
#### Support

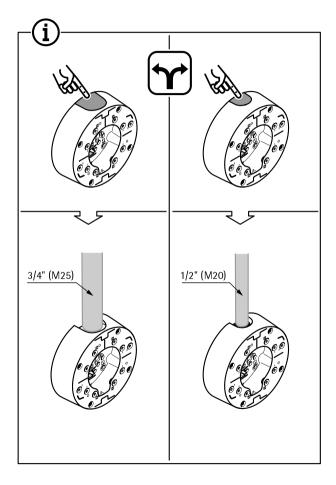
Should you require any technical assistance, please contact your Axis reseller. If your questions canot be answered immediately, your reseller will forward your queries through the appropriate channels to ensure a rapid response. If you are connected to the Internet, you can:

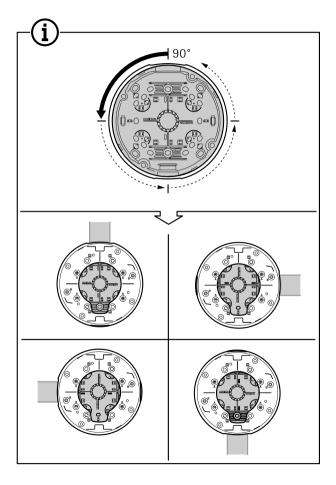
- find answers to resolved problems in the FAQ database, search by product, category, or phrase
- report problems to Axis support staff by logging in to your private support area
- chat with Axis support staff
- visit Axis Support at axis.com/support

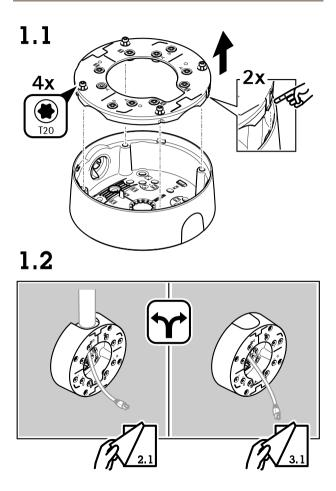
#### Learn more!

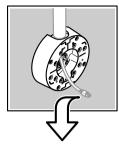
Visit Axis learning center axis.com/academy for useful trainings, webinars, tutorials and guides.



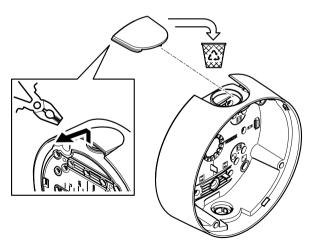


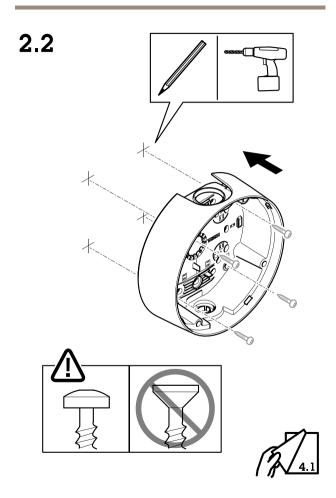


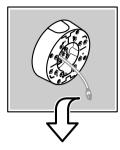




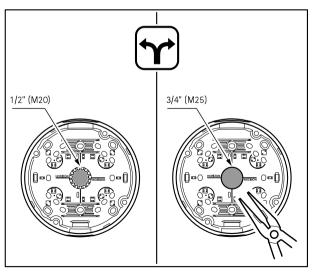
2.1

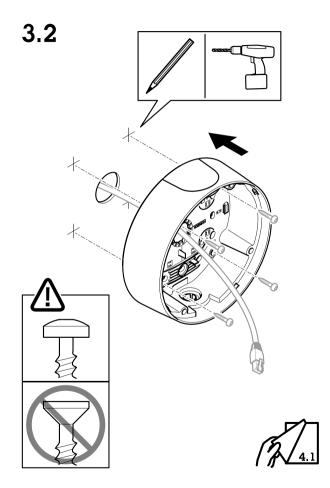


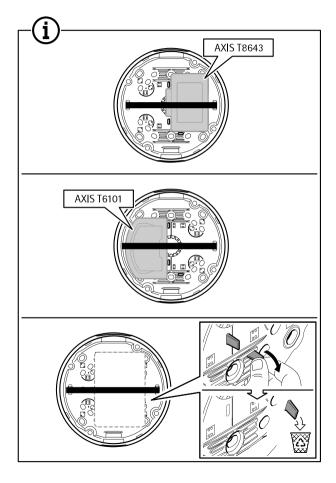


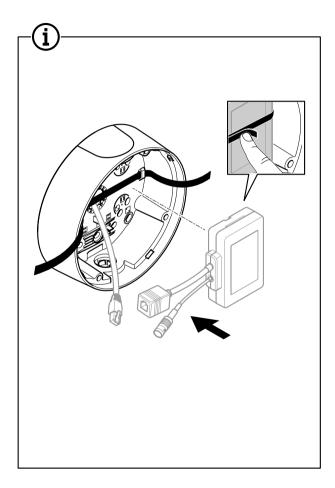


3.1

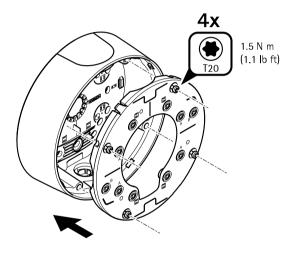




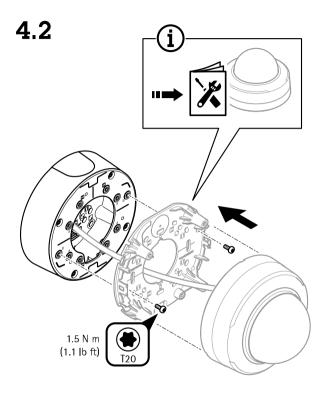




4.1



AXIS P33-E series AXIS 035-E series AXIS 029 series AXIS 019 series AXIS 017 series		මී ම 4x	A
AXIS M32 series AXIS P32 series	$\left  \right\rangle$	இ 2x	B
AXIS P33-L/V series	$\left  \right\rangle$	₽ී ම 2x	
AXIS Q36 series AXIS P37 series AXIS P38 series		මී ම 4x	
AXIS Q35-L/V series		ී ම 4x	





Installation Guide AXIS TP3603 Conduit Back Box © 2020 Axis Communications AB Ver. M1.8 Date: June 2020 Part No. 2158112