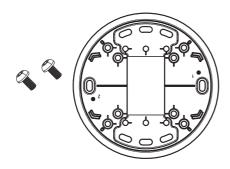
AXIS P3343/AXIS P3344/AXIS P3346 Network Camera Mounting Bracket Installation Guide

Important!

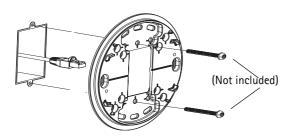
This product must be used in compliance with local laws and regulations.

Package contents

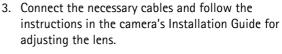
- 1 Mounting bracket
- 2 M4x8 screws

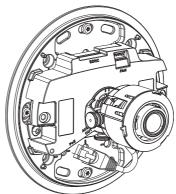


Thread the necessary cables through the bracket.
Attach the bracket to a junction box or wall with
screws appropriate for the wall type or junction box
size



2. Attach the camera to the bracket with 2 M4x8 screws (included).





4. Attach the dome cover and secure it by tightening the captive screws.

